





It is easy to understand the allure of a fireplace.

Providing warmth, ambience, and a mood of relaxation and calm, a fireplace can raise the character of any residential or commercial space. They can improve the look and feel of any room as a decorative feature or provide a supplemental heating source that helps reduce energy costs. If chosen with care, a fireplace can become the centrepiece of a memorable interior design, and add significant value to a property.

# Versatile Visuals to suits all spaces

However, installing a traditional gas or wood fireplace is sometimes not achievable due to lack of access to fuel, cost of installation, or other factors. With their realistic flame effects and advanced features, Real Flame's electric fireplaces are making the ambience of flame accessible to all consumers – homeowners, renters, and commercial clients alike.

# Effective and efficient heating

Real Flame's electric fireplaces are market leading in terms of visual appearance, design, and heating technology; resulting in a lower cost, green, functional, and stylish option. All Real Flame electric fireplaces can be operated without heat, providing a relaxing flame effect year-round for minimal cost.

# Real Flame's patented technology

The patented Revillusion®, Opti-V, and Optimyst flame effects are unique in the market. From linear, to portrait, to double-sided configurations, the Real Flame range offers endless possibilities to create a stunning feature in your space.

# VIVENTE 750 | 1000 | 1500



4 Viewing configurations included as standard



8 ambient lighting themes built-in, with the option to fully customise your own theme through the app



2 fuel bed options – traditional ceramic log set and clear crystals



Patented Revillusion® technology doubles the visual depth of the firebox



Colour-changing flame effects



Anti-reflective glass



Flame Connect App available for your smartphone



4 back panel options to suit your décor



Real flame crackling sound effect



7-day programmable timer

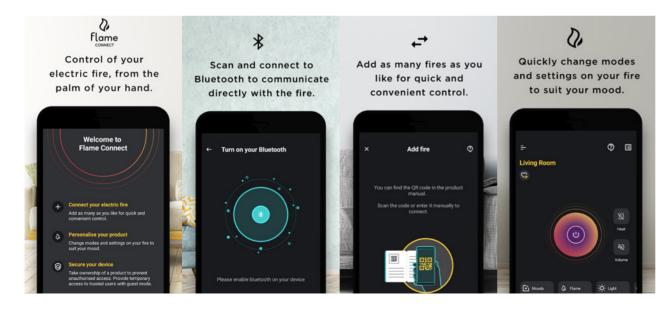


ComfortSaver - energy efficient 1.5kW heater, offering up to 11% saving



SmartSense technology to detect room movement

## FLAME CONNECT APP



Flame Connect is a new app that places full control of your electric fire into a beautiful, easy and convenient interface, all from the palm of your hand. The app is available on Android and iOS.

Simply scan the QR code on the installation manual and connect to Bluetooth to communicate directly with your fire

Prevent unauthorised product access by linking ownership of your fire with your account

Quickly change modes and settings on your fire to suit your mood

Set product schedules to automate your fire's on/off times

Customised flame effect settings and LED colours

Enable guest mode for temporary access to other Flame Connect trusted users

Support for multiple languages and a choice of Fahrenheit and Celcius readout

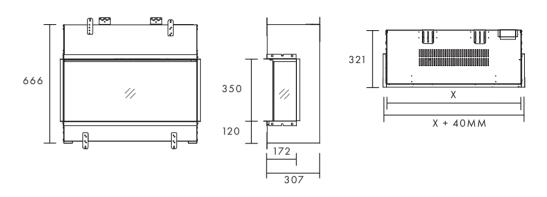
# MINIMUM FRAMEOUT DIMENSIONS

# 150 CLEARANCE RECOMMENDED 670 200 - 800 RECOMMENDED, MAY BE HIGHER OR LOWER TO SUIT DESIRED INSTALLATION

VVT150-AU

1514

NI	TD	1(	M	FI	V.	SI	$\bigcirc$	N	S




	VVT75-AU	VVT100-AU	VVT150-AU
Χ	<i>7</i> 53	1003	1503

# BACK PANEL OPTIONS

VVT75-AU

764

Υ



VVT100-AU

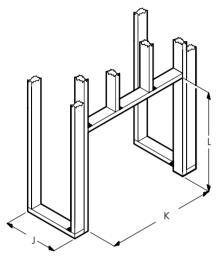
1014

# MULTIPLE FUEL BED THEMES



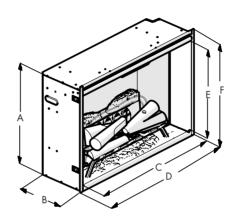
# EVO 750 | 900 | 900 P

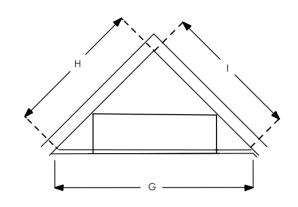
## MINIMUM FRAMEOUT DIMENSIONS



MODEL	J	K	L
EVO750-AU	318	778	665
EVO900-AU	318	930	665
EVO900P-AU	318	930	778

## UNIT DIMENSIONS





MODEL	А	В	С	D	E	F	G	Н	1
EVO750-AU	654	306	<i>7</i> 46	792	<i>57</i> 8	674	1378	978	978
EVO900-AU	654	306	898	944	<i>57</i> 8	674	1524	1080	1080
EVO900P-AU	<i>7</i> 68	306	898	944	691	<i>7</i> 88	1524	1080	1080

# OPTIONAL ACCESSORIES



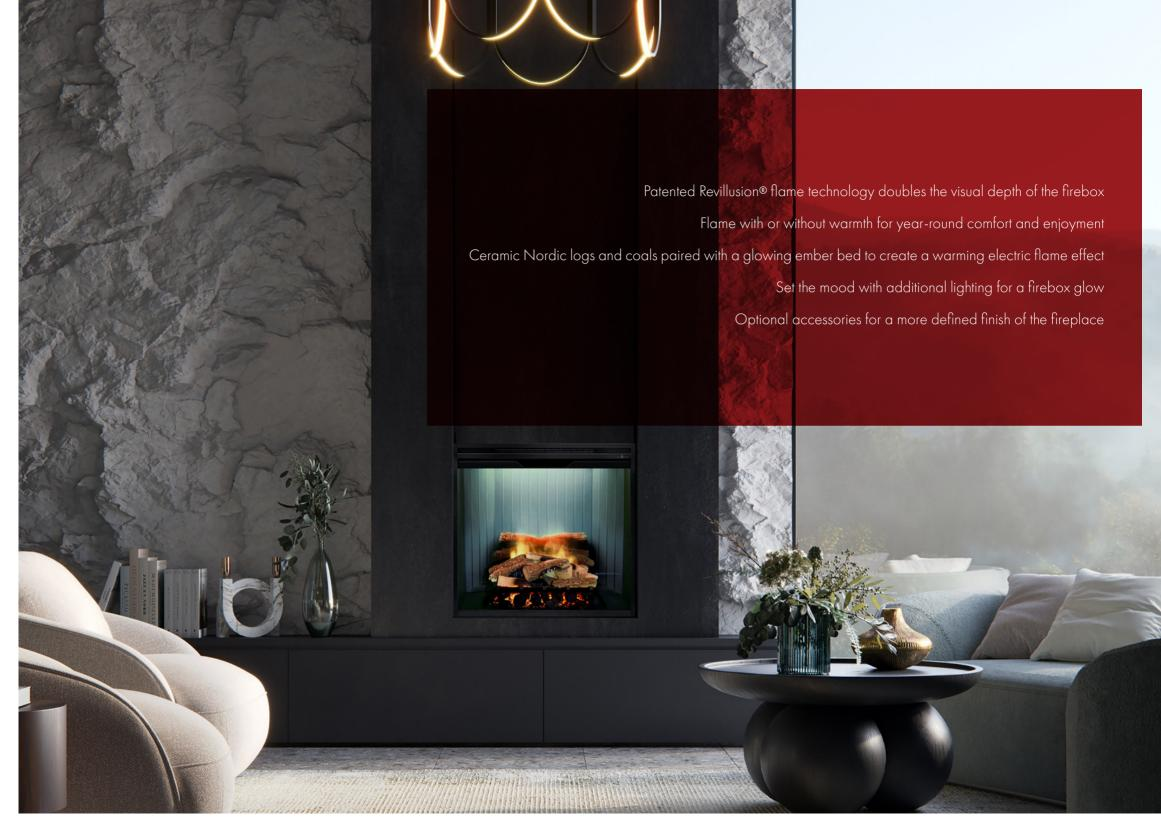
Glass EVOGLASS900P-AU EVOGLASS900-AU EVOGLASS750-AU



Door EVODOOR900P-AU EVODOOR900-AU EVODOOR750-AU



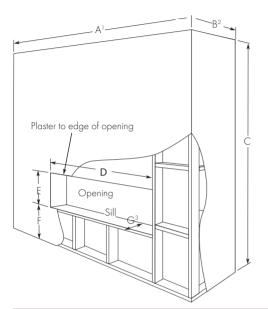
Trim
EVO750TRIM-AU
\*Only available for EVO750-AU





# IGNITE XL 50" | 74" | 100"

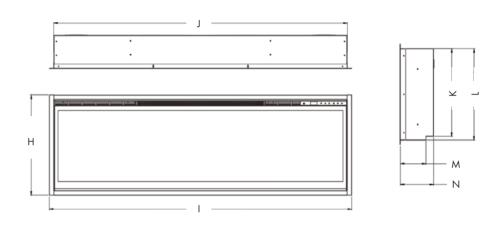
## MINIMUM FRAMEOUT DIMENSIONS



- \*1 & 2 Minimum
- \*3 Minimum to safely place the unit
- 4 F has no minimum, these measurements are for ideal viewing only

MODEL	A <sup>1</sup>	$B^2$	С	D	Е	F <sup>4</sup>	$G_3$
XLF50	1420	160	1500	1287	406	600	102
XLF74	2050	160	1500	1897	406	600	102
XLF100	2690	160	1500	2557	406	600	102

#### UNIT DIMENSIONS



MODEL	Н		J	K	L	М	N
XLF50	419	1306	1278	381	402	110	147
XLF74	419	1915	1887	381	402	110	147
XLF100	419	2576	2548	381	402	110	147

#### OPTIONAL ACCESSORIES



Compatible with all XLF models

#### LF50DWS-KIT

Includes loose river rock, one large and one small piece of driftwood.

#### LF74DWS-KIT

Includes loose river rock, one small and two large pieces of driftwood.

#### LF100DWS-KIT

Includes loose river rock, two large and two small pieces of driftwood

# IGNITE XL 50" INSTALLATION KIT

#### Flexible installation

\* Accessible to all consumers – homeowners, renters, and commercial clients alike



'Plug and play'
Surface mounted (plug-in) installation



#### Solid steel structure

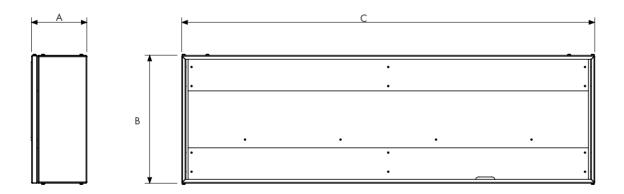
Elegant cutting edge finish with solid steel

# Edge-to-edge



Flawless panoramic view of the dazzling

## UNIT DIMENSIONS



MODEL	Α	В	С
XLF50IK	174	402	1297



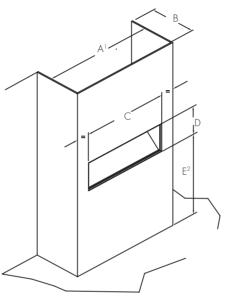


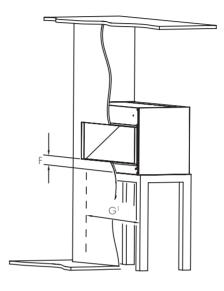




# OPTI-V SINGLE & DOUBLE

# MINIMUM FRAMEOUT DIMENSIONS

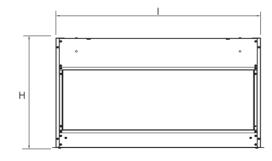


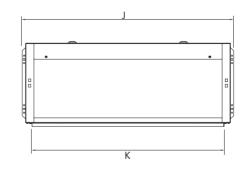


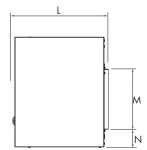
	PGF10	PGF20
А	900	1500
В	380	380
С	695 - 697	1315 - 1317
D	249 - 251	249 - 251
Е	650 - 1100	650 - 1100
F	69	69
G	800	1420

- \*1 Minimum
- \*2- E has no minimum, these measurements are for ideal viewing only

# UNIT DIMENSIONS



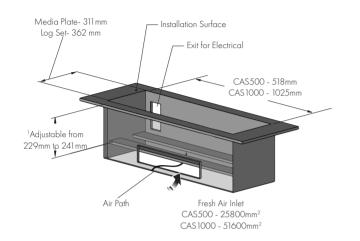




	Н		J	K	L	М	N
PGF10	450	<i>7</i> 36	<i>7</i> 60	694	345	248	<i>7</i> 0
PGF20	450	1356	1380	1314	345	248	70

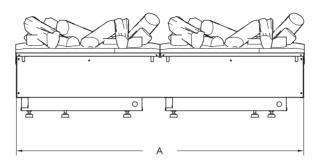
# **OPTIMYST 500 & 1000**

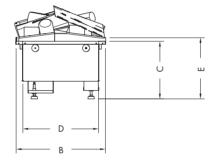
## MINIMUM FRAMEOUT DIMENSIONS



\*1 - 229mm if the legs are closed fully 241mm if the legs are open fully

#### UNIT DIMENSIONS





	Α	В	С	D	Е
CAS 500	508	354	226	300	236
CAS 1000	1017	354	226	300	236

# ACCESSORIES



CAS 500 Log Kit supplied as standard



CAS 1000 Log Kit (includes two log sets) supplied as standard



CAS 500 Media Tray supplied as standard



CAS 1000 Media Tray supplied as standard







Glen Dimplex Australia Pty Ltd 8 Lakeview Drive, Scoresby, VIC 3179 T 1300 554 155 E flame@glendimplex.com.au



Real Flame is a registered trademark of Glen Dimplex Australia Pty Ltd, all rights reserved. Glen Dimplex New Zealand Ltd PO Box 58473, Botany, Auckland T 0800 666 2824 E info@realflame.co.nz



Authorised Real Flame Dealer

RF\_ELECTRIC 22